Parasol Generali Fundusze FIO

31 March 2024

ADVERTISING MATERIAL

The sub-fund management takes into account issues relating to sustainable growth in terms of environment, society and governance.



Investment funds managed by Generali Investments TFI meet the Best Disclosure Practice of the Chamber of Funds and Assets Managements and Analizy Online.

About the Sub-fund

- The sub-fund invests mainly in stocks of companies with high growth potential listed in developed markets (among others in the US, Europe, Japan), denominated in foreign currencies.
- It is possible to select additional foreign companies operating in fast-growing industries and having innovative solutions for the manufactured products and offered services.
- Striving to hedge against the FX risk.

The sub-fund also has the possibility of investing funds in investment categories other than the ones defined above. A full description of the investment policy is set out in the Fund's articles of association which are available at www.generali-investments.pl, tab: Documents.

On February 1, 2021, the name of the subfund changed. The old name of the subfund - Generali Globalnych Akcji Wzrostu.



Investor profile

The sub-fund is addressed to investors who:

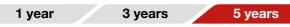
- intend to invest in the sub-fund investing in stocks of global growth companies,
- plan to diversify their portfolio of funds with the stock sub-fund investing in developed markets,
- accept high investment risk.

Sub-fund profile

Initial charge	according to the table of fees
Minimum initial investment	100 PLN
Minimum additional payment	100 PLN
Maximum management fee	2%
Actual management fee	2%
Net asset value	297,31 mln PLN
Performance fee	20% of the net result above the benchmark***
Bank account numbers	13 1880 0009 0000 0013 0089 2000
*** 1 1 1 1 1 1 1 1 1	

*** the detailed rules for collecting the performance fee are described in the Fund's prospectus.

Recommended minimal investment horizon:



Risk level

The presented risk index is based on the Key Information Document. It is a general risk index showing the level of risk assumed by a unit holder when investing in this product. The index may help assess the risk levels of a sub-fund as compared to investing in other products. The risk index consists of two parameters: market risk




prospects of lower profits

Higher risk prospects of higher profits

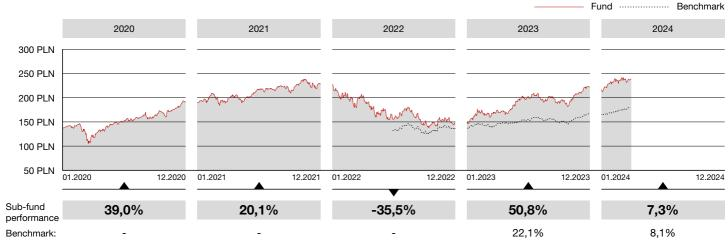
and credit risk. The index value may change. Even the lowest risk category does not mean that a given sub-fund is risk-free. The index does not include, among others: liquidity risk, currency risk, business partner risk, operational risk, sustainability risk or financial technique risk. A detailed description of risks associated with investing in a given sub-fund may be found in the Prospectus available on www.generali-investments.pl



Parasol Generali Fundusze FIO



Sub-fund performance vs. benchmark



Benchmark*: 90% MSCI World Net Total Return USD Index, 10% WIBID 1M rate set 2 business days before the last business day of the previous month.

Sub-fund performance vs. benchmark**

	YTD	1 month	3 months	6 months	1 year	2 years	3 years	4 years	5 years	10 years
Generali Akcji: Megatrendy (%)	7,34	0,25	7,34	24,16	36,85	18,58	22,81	93,40	86,32	124,53
Benchmark (%)	8,09	2,91	8,09	19,36	23,16	-	-	-	-	-
Difference	-0,75	-2,66	-0,75	4,80	13,69	-	-	-	-	-

* The model portfolio, which is a point of reference to evaluation of fund assets management results.

** Performance of the sub-fund and its benchmark is calculated on the basis of last working days of each month.

Data based on own calculations from 31.03.2024

Portfolio characteristics

10 biggest positions

Name of the issuer	ISIN	Share in the portfolio
Adobe Inc	US00724F1012	4,34%
Analog Devices, Inc.	US0326541051	4,11%
Servicenow Inc.	US81762P1021	3,94%
Micron Technology Inc	US5951121038	3,59%
ASML Holding NV	NL0010273215	3,44%
MongoDB, Inc	US60937P1066	3,42%
HubSpot Inc	US4435731009	3,40%
Take-Two Interactive Software Inc	US8740541094	3,03%
NVIDIA Corp	US67066G1040	2,99%
Datadog INC.	US23804L1035	2,98%
	Adobe Inc Analog Devices, Inc. Servicenow Inc. Micron Technology Inc ASML Holding NV MongoDB, Inc HubSpot Inc Take-Two Interactive Software Inc NVIDIA Corp	Adobe IncUS00724F1012Analog Devices, Inc.US0326541051Servicenow Inc.US81762P1021Micron Technology IncUS5951121038ASML Holding NVNL0010273215MongoDB, IncUS60937P1066HubSpot IncUS4435731009Take-Two Interactive Software IncUS8740541094NVIDIA CorpUS67066G1040



Parasol Generali Fundusze FIO

31 March 2024

ADVERTISING MATERIAL

Currency structure

Asset allocation

Shares and other equities	99,76%
Derivatives	0,24%

%	USD	
%	EUR	

CAD

Country risk breakdown

USA	89,04%
NETHERLANDS	3,77%
FRANCE	2,54%
OTHER	4,65%

Sector allocation

Technologies	77,49%
Consumer goods	11,41%
Health care	11,10%

Risk measures

90.00%

7,87%

2,13%

	1 year	3 years	5 years
Sharpe's ratio	1,50	0,12	0,52
Beta to benchmark	1,10	-	-
Information ratio	0,88	-	-
Tracking error	15,68%	-	-
Standard deviation	20,54%	22,79%	19,96%

Definitions

Beta to benchmark - this ratio shows the relation between changes in the value of a fund unit and the benchmark. Beta of 1 means that changes in the value of a fund unit are the same as of the benchmark, which suggests that the composition of instruments in the fund is the same as the composition of instruments in the benchmark. Beta below 1 means that a growth (decrease) in the benchmark by 1% is usually connected with a growth (decrease) in the value of a fund unit by less than 1%. Beta over 1 means that a growth (decrease) in the benchmark by 1% is usually connected with a growth (decrease) in the value of a fund unit by more than 1%.

Information ratio – this ratio shows the profitability of risk borne by the fund compared to its benchmark. The higher the information ratio, the lower the risk at which the return of the fund is generated compared to the benchmark. The fund with the information ratio over

0.3 is considered as effectively managed.

Standard deviation – this ratio shows how risky the given fund is. The higher the ratio, the more volatile the price of a fund unit. This ratio is used to compare the risk of funds with a similar profile (e.g. equity funds).

Tracking Error – this ratio shows how risky the given fund is compared to its benchmark. The higher the ratio, the more aggressively is the fund managed compared to its benchmark. The ratio is used to compare the risk of funds with a similar profile (e.g. equity funds).

Sharpe's ratio – this ratio shows the profitability of risk borne by the fund compared to safe investments (e.g. treasury bonds). The higher the Sharpe's ratio, the lower the risk at which the return of the fund is generated compared to safe investments.

About Generali Investments TFI SA



Long-standing experience

We have been operating in Poland since 1995, originally under the name Korona TFI S.A.; we are currently known as Generali Investments TFI S.A. For more than 25 years now, we have been working on our reputation of a good and acclaimed investment fund company.



Investors' trust

We maintain fair and partnership-based relations with those who invest with us. Your satisfaction is of utmost importance to us. We have already been chosen by nearly 141,000 investors, who entrusted over PLN 14 billion to us.

Wide range of funds

We offer a wide range of funds so as to give everyone a chance to invest as much as they can and need. The minimum amount to be paid in the majority of our funds is PLN 100.



Parasol Generali Fundusze FIO

31 March 2024

ADVERTISING MATERIAL

Sub-fund Manager

Adam Woźny

Adam graduated from the Faculty of Economic Sciences of the University of Warsaw, majoring in Information Technology and Econometrics. He holds the Investment Advisor Licence (No. 338). In 2007-2013 Adam was employed at Skarbiec TFI S.A., starting as an Analyst in the Investment Risk Control Team, then moving to the Asset Management Department to take up a role of a Manager/Analyst. From March 2013 to November 2017 he worked for Amundi Polska TFI S.A. as a Senior Fund Manager and then Head of Asset Management Department. He joined the equity fund management team at Generali Investments TFI in 2017.

Michał Milewski

Michał is a licensed investment advisor (licence No. 559) and a stockbroker (licence No. 2627). He also holds the Chartered Financial Analyst (CFA) certification awarded by the CFA Institute in the US.

Michał built his experience as a stock market analyst and continued as an investment fund manager.

He graduated from the Warsaw School of Economics, majoring in Finance and Accounting, and completed a postgraduate programme in Information Systems and Data Analysis.

He has been with Generali Investments TFI since 2017.



Adam Woźny



Michał Milewski

Feel free to contact us



(+48) 22 588 18 51

(Monday to Friday from 9:00 to 17:00)





Legal notice

This material has been made by Analizy Online S.A. (analizyonline.pl) at the request of Generali Investments Towarzystwo Funduszy Inwestycyjnych S.A. (hereinafter: "the Company"). This material is not an information document required under law and does not contain information sufficient to make an investment decision. It is an advertisement. Before making any final investment decision, you should read the Prospectus, and the Key Information Document (KID). The said documents, made in Polish, containing detailed information about: the investment policy, risk factors, rules of selling and repurchasing units, unitholders' rights, are available at distributors, in the Company's offices and online at: https://www.generali-investments.pl/contents/pl/klient-indywidualny/dokumenty Information about the handling fees charged available in the Price List available at distributors, in the Company's offices and online is at: https://www.generali-investments.pl/contents/pl/klient-indywidualny/tabela-oplat.

By investing in a fund, the unitholder purchases units and not the underlying assets invested in by the fund. No investment is risk-free. Unitholders need to be ready for a possible decrease in or loss of money invested. The individual return on investment is not the same as the sub-fund's investment performance and depends on the value of the unit at the time of its sale and repurchase by the fund, as well as on handling fees and taxes applicable to the income earned on the investment. Taxes depend on the client's situation and may change in the future.

The presented returns are historic. Neither the Company nor the investment fund guarantees that investment goals or similar future results will be achieved. The portfolio components and the management strategy may cause high volatility of the Sub-fund Net Asset Value.

This sub-fund may invest more than 35% of the asset value in securities issued or guaranteed by the Polish Treasury or the National Bank of Poland, as well as in securities issued or guaranteed by: Australia, Austria, Belgium, Bulgaria, Canada, Cyprus, the Czech Republic, Denmark, Estonia, Finland, France, Germany, Greece, Hungary, Ireland, Iceland, Italy, Japan, Latvia, Lithuania, Luxembourg, Malta, Mexico, the Netherlands, New Zealand, Norway, Poland, Portugal, Romania, Slovakia, Slovenia, South Korea, Spain, Sweden, Switzerland, Turkey, the United States of America, the United Kingdom, the European Investment Bank and the World Bank (the International Bank for Reconstruction and Development).

The information provided in this material is not an offer as defined in Article 66 of the Polish Civil Code, an investment advisory service or a recommendation on financial instruments, nor is it information recommending or suggesting an investment strategy or an investment recommendation referred to, nor is it any form of financial, tax or legal advisory. The Company or the investment fund assumes no liability for any adverse effects that the use of the content of this material might have.



Parasol Generali Fundusze FIO

31 March 2024

ADVERTISING MATERIAL

The Company is the sole owner of any copyrights to this material. This document may not be copied, published or otherwise disseminated, whether in whole or in part, without the Company's prior consent.

Generali Investments Towarzystwo Funduszy Inwestycyjnych S.A. with its registered office at the address: ul. Senatorska 18, 00-082 Warsaw operates under decision No. KPW-4073-1\95 of the Securities and Exchange Commission (currently: Polish Financial Supervision Authority) of 1 June 1995, and provides agency services in respect of sale and repurchase of fund units. The Company is entered in the Register of Entrepreneurs kept by the Register Court for the Capital City of Warsaw, 12th Commercial Division, under KRS number: 0000050329, with tax identification number (NIP): 527-10-24-937, with share capital of PLN 21,687,900.00 paid up in full.

This material was made as 31 March 2024

